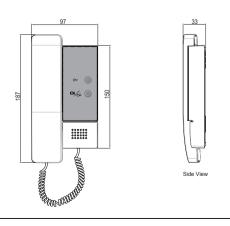
DJ4A 2-Wire Indoor Monitor



DESCRIPTION

2-wire system indoor monitor, audio phone.

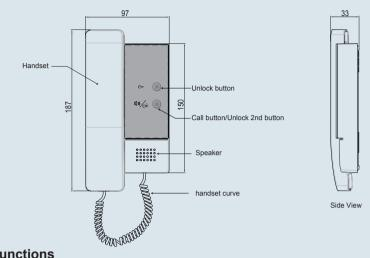
DIMENSION



FEATURES

- Handset audio phone;
- DIP address setting;
- Max.128 DIP address;
- Inner call Intercom;
- Door bell connection;
- Two locks control;
- 4 ringtones choose;
- Suitable for villa&apartment system.

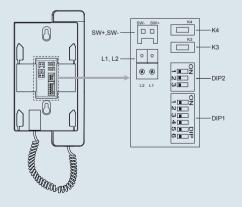
1. Parts and Functions



Key functions

Handset	Pick up to communicate with visitor.
Handset curve	Connect handset with monitor.
Unlock button	Press to release the door.
Call button/Unlock 2nd button	In standby mode, pick up handset, then press Call button to activate the inner call; During calling/talking state, press Unlock 2nd button to release the second door.
Speaker	Send out voice from the visitor.

Terminal Descriptions



SW+,SW-:Door bell call button connection port.

L1,L2:Bus terminal.

K4:Used to Ring Tone setting.

K3:Used to Ring Volume setting.

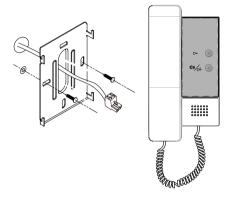
DIP1(Bit1~6):Used to User Code setting.

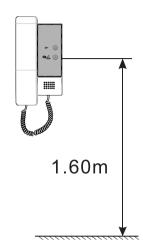
DIP2(Bit1~3):Used to Slave Monitor Address

or Extended Address setting.

2. Mounting

- 1). Fix 2 screws to the wall at a appropriate height;
- 2). Connect the system correctly;
- 3). Attach the audio phone to the bracket.





3. Specification

- Power Supply :
- Power Consumption:
- Working Temperature:
- Wiring:
- Dimension:

DC 24V;

Standby 2.1mA; Working status 75.9mA;

-15°C ~ +55°C;

2 wires, non-polarity;

187(H)×97(W)×33(D)mm;

4. Packing Information



Dimensions: 202(H)×100(W)×60(D)mm Gross Weight: 0.4Kg



Carton: 415 (H)×360 (W)×265 (D)mm Quantity: 28PCS